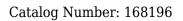
# Anti-BRG1 (6D7) Mouse antibody





#### **Product name**

Anti-BRG1 (6D7) Mouse antibody

## Specificity

Human, Mouse

### **Antibody description**

BRG1 (6D7) Mouse monoclonal antibody

#### Preparation

Antigen: Purified recombinant human BRG1 protein fragments expressed in E.coli.

#### Formulation

Purified mouse monoclonal antibody in PBS(pH 7.4) containing with 0.02% sodium azide and 50% glycerol.

#### Storage

Store at 4°C short term. Store at -20°C long term. Avoid freeze / thaw cycle.

#### Clonality

Monoclonal

#### Ig Type

Mouse IgG1

#### Applications

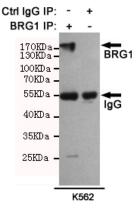
WB, ICC/IF, IP

#### Dilutions

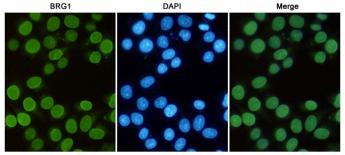
WB: 1/1000

;ICC: 1/50


#### Validations



Immunoprecipitation analysis of K562 cell lysates using BRG1 mouse mAb (168196).



Immunofluorescent analysis of Hela cells fixed with 4% Paraformaldehyde and using anti-BRG1 mouse mAb (dilution 1:50). DAPI was used to stain



Western blot detection of BRG1 in Hela NE,F9 and K562 cell lysates using BRG1 mouse mAb (1:1000 diluted).Predicted band size:220KDa.Observed band size:220KDa.