# **KIAA0182** antibody

Catalog Number: 112045



#### **Product name**

KIAA0182 antibody

#### **Specificity**

Human, Mouse; other species not tested.

## Antibody description

KIAA0182 Rabbit Polyclonal antibody. Positive WB detected in Jurkat cells. Positive IHC detected in human testis tissue, human kidney tissue. Observed molecular weight by Western-blot: 136 kDa

### **Preparation**

This antibody was obtained by immunization of KIAA0182 recombinant protein (Accession Number: XM\_047433833). Purification method: Antigen affinity purified.

#### **Formulation**

PBS with 0.1% sodium azide and 50% glycerol pH 7.3.

#### Storage

Store at -20°C. DO NOT ALIQUOT

#### **Clonality**

Polyclonal

#### Ig Type

Rabbit IgG

#### **Applications**

ELISA, WB, IHC


#### **Dilutions**

Recommended Dilution:

WB: 1:200-1:2000

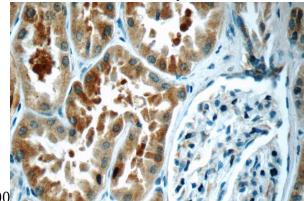
IHC: 1:20-1:200

#### **Validations**

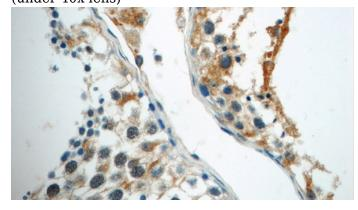


Jurkat cells were subjected to SDS PAGE followed by western blot with Catalog

No:112045(KIAA0182 Antibody) at dilution of



Immunohistochemistry of paraffin-embedded human kidney tissue slide using Catalog No:112045(KIAA0182 Antibody) at dilution of 1:50 (under 40x lens)



Immunohistochemistry of paraffin-embedded human testis tissue slide using Catalog No:112045(KIAA0182 Antibody) at dilution of 1:50

# KIAA0182 antibody

Catalog Number: 112045



(under 40x lens)