## **Anti-PDK2 Mouse antibody**

Catalog Number: 169124



#### **Product name**

Anti-PDK2 Mouse antibody

## **Specificity**

Human

## **Antibody description**

PDK2 Mouse monoclonal antibody

#### **Preparation**

Antigen: Purified recombinant fragment of human PDK2 (AA: 178-404) expressed in E. Coli.

#### **Formulation**

Purified antibody in PBS with 0.05% sodium azide.

#### Storage

Store at  $4^{\circ}$ C short term. Store at  $-20^{\circ}$ C long term. Avoid freeze / thaw cycle.

## **Clonality**

Monoclonal

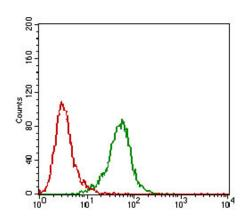
#### Ig Type

Mouse IgG2b

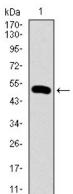
#### **Applications**

IHC-P, ICC/IF, FC

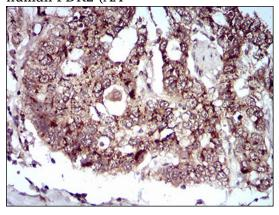
#### **Validations**



Flow cytometric analysis of Hela cells using PDK2 mouse mAb (green) and negative control (red).



Western blot analysis using PDK2 mAb against human PDK2 (AA

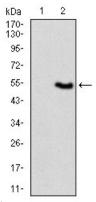


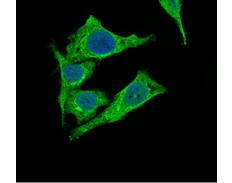
Immunohistochemical analysis of paraffinembedded esophageal cancer tissues using PDK2

# **Anti-PDK2 Mouse antibody**

Catalog Number: 169124







mouse mAb with DAB staining.

Western blot analysis using PDK2 mAb against HEK293 (1) and PDK2 (AA  $\,$ 

Immunofluorescence analysis of Hela cells using PDK2 mouse mAb (green). Blue