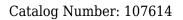
Synaptophysin antibody



Product name

Synaptophysin antibody

Immunogen

Human Synaptophysin; SYP Recombinant protein (His tag)

Specificity

Human, Mouse, Rat; other species not tested.

Antibody description

Synaptophysin Mouse Monoclonal antibody. Positive WB detected in Human brain. Positive IF detected in PC-12 cells. Observed molecular weight by Western-blot: 38kd

Preparation

This antibody was obtained by immunization of Synaptophysin recombinant protein (Accession Number: NM_003179). Purification method: Protein G purified.

Formulation

PBS with 0.02% sodium azide and 50% glycerol pH 7.3.

Storage

Store at -20°C. DO NOT ALIQUOT

Clonality

Monoclonal

Ig Type

Mouse IgG3

Applications

ELISA, WB, IF

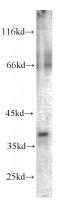
Dilutions

Recommended Dilution:

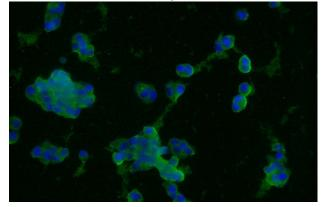
WB: 1:200-1:2000

IF: 1:10-1:100

Validations



human brain tissue were subjected to SDS PAGE followed by western blot with Catalog No:107614(SYP antibody) at dilution of 1:500



Immunofluorescent analysis of PC-12 cells using Catalog No:107614(Synaptophysin; SYP Antibody) at dilution of 1:25 and Alexa Fluor 488congugated AffiniPure Goat Anti-Mouse IgG(H+L)



