# Anti-FOXD3 (3D11) Mouse antibody

Catalog Number: 168552



#### **Product name**

Anti-FOXD3 (3D11) Mouse antibody

### **Specificity**

Human, Mouse, Monkey

## **Antibody description**

FOXD3 (3D11) Mouse monoclonal antibody

# **Preparation**

Antigen: Purified recombinant fragment of human FOXD3 expressed in E. Coli.

#### **Formulation**

Ascitic fluid containing 0.03% sodium azide.

# Storage

Store at 4°C short term. Store at -20°C long term. Avoid freeze / thaw cycle.

### Clonality

Monoclonal

### Ig Type

Mouse IgG1

### **Applications**

WB, IHC-P

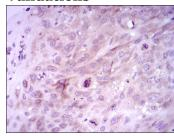
#### **Dilutions**

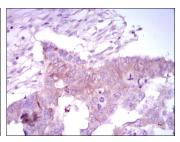
WB: 1/500 - 1/2000

IHC: 1/200 - 1/1000

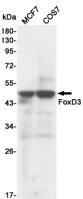
ELISA: 1/10000

#### **Validations**





Immunohistochemical analysis of paraffinembedded lung cancer tissues (left) and ovarian cancer tissues (right) using FOXD3 mouse mAb



with DAB staining. 17-

Western blot detection of FoxD3 in MCF7 and COS7 cell lysates using FoxD3 mouse mAb (1:1000 diluted).Predicted band size:48KDa.Observed band size:48KDa.