# SH3GL2 antibody

Catalog Number: 115259



#### **Product name**

SH3GL2 antibody

# **Immunogen**

Human SH3GL2 Recombinant protein (GST tag)

## **Specificity**

Human, Mouse, Rat; other species not tested.

# **Antibody description**

SH3GL2 Rabbit Polyclonal antibody. Positive WB detected in mouse brain tissue, rat brain tissue. Positive IP detected in mouse brain tissue. Positive IHC detected in human gliomas tissue. Observed molecular weight by Western-blot: 40 kDa

### **Preparation**

This antibody was obtained by immunization of SH3GL2 recombinant protein (Accession Number: BC032825). Purification method: Antigen affinity purified.

#### **Formulation**

PBS with 0.1% sodium azide and 50% glycerol pH 7.3.

#### Storage

Store at -20°C. DO NOT ALIQUOT

#### **Clonality**

Polyclonal

# Ig Type

Rabbit IgG

#### **Applications**

ELISA, IHC, IP, WB

# **Dilutions**

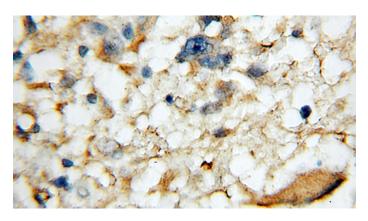
Recommended Dilution:

WB: 1:500-1:5000

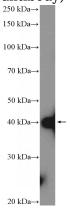
IP: 1:500-1:5000

IHC: 1:20-1:200

#### **Validations**



Immunohistochemical of paraffin-embedded human gliomas using Catalog No:115259(SH3GL2 antibody) at dilution of 1:50 (under 10x lens)




mouse brain tissue were subjected to SDS PAGE followed by western blot with Catalog No:115259(SH3GL2 Antibody) at dilution of

# SH3GL2 antibody

Catalog Number: 115259





IP Result of anti-SH3GL2 (IP:Catalog No:115259, 4ug; Detection:Catalog No:115259 1:1000) with mouse brain tissue lysate 4000ug.