## **Anti-GAB2 Mouse antibody**

Catalog Number: 169129



#### **Product name**

Anti-GAB2 Mouse antibody

## **Specificity**

Human

## **Antibody description**

GAB2 Mouse monoclonal antibody

## Preparation

Antigen: Purified recombinant fragment of human GAB2 (AA: 332-476) expressed in E. Coli.

#### **Formulation**

Purified antibody in PBS with 0.05% sodium azide.

## **Storage**

Store at 4°C short term. Store at -20°C long term. Avoid freeze / thaw cycle.

#### Clonality

Monoclonal

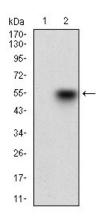
### Ig Type

Mouse IgG2a

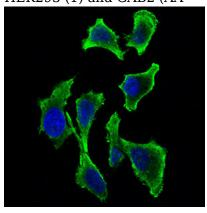
#### **Applications**

IHC-P, ICC/IF, FC


#### **Validations**



Western blot analysis using GAB2 mAb against HEK293 (1) and GAB2 (AA



Immunofluorescence analysis of Hela cells using



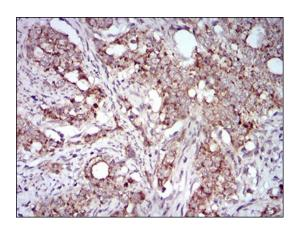
GAB2 mouse mAb (green). Blue

Western blot analysis using GAB2 mAb against human GAB2 (AA

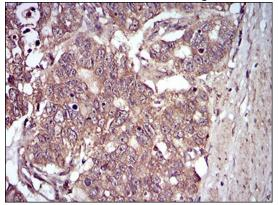
# **Anti-GAB2 Mouse antibody**

Catalog Number: 169129

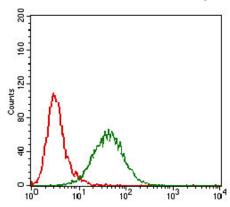




Immunohistochemical analysis of paraffinembedded cervical cancer tissues using GAB2 mouse mAb with DAB staining.



Immunohistochemical analysis of paraffinembedded esophageal cancer tissues using GAB2 mouse mAb with DAB staining.



Flow cytometric analysis of Hela cells using GAB2 mouse mAb (green) and negative control (red).