# **SSX4** antibody

Catalog Number: 115619



#### **Product name**

SSX4 antibody

#### Immunogen

Human SSX4 Recombinant protein (GST tag)

# **Specificity**

Human; other species not tested.

#### **Antibody description**

SSX4 Rabbit Polyclonal antibody. Positive IHC detected in human testis tissue. Positive WB detected in MCF7 cells, A549 cells, K-562 cells. Observed molecular weight by Western-blot: 22 kDa

# **Preparation**

This antibody was obtained by immunization of SSX4 recombinant protein (Accession Number: XM\_017029759). Purification method: Antigen affinity purified.

#### **Formulation**

PBS with 0.02% sodium azide and 50% glycerol pH 7.3.

## Storage

Store at -20°C. DO NOT ALIQUOT

## **Clonality**

Polyclonal

#### Ig Type

Rabbit IgG

## **Applications**

ELISA, IHC, WB


#### **Dilutions**

Recommended Dilution:

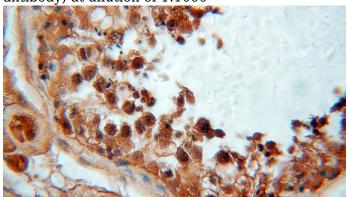
WB: 1:500-1:5000

IHC: 1:20-1:200

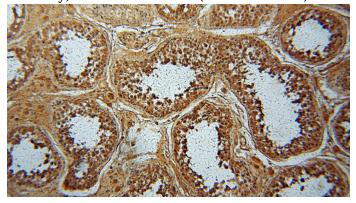
#### **Validations**



MCF7 cells were subjected to SDS PAGE followed by western blot with Catalog No:115619(SSX4 antibody) at dilution of 1:1000



Immunohistochemical of paraffin-embedded human testis using Catalog No:115619(SSX4 antibody) at dilution of 1:50 (under 40x lens)



Immunohistochemical of paraffin-embedded

# $SSX4\ antibody$

Catalog Number: 115619



human testis using Catalog No:115619(SSX4

antibody) at dilution of 1:50 (under 10x lens)