# **ORAI3** antibody

Catalog Number: 113418



#### **Product name**

ORAI3 antibody

#### **Immunogen**

Human ORAI3 Recombinant protein (His tag)

### **Specificity**

Human, Mouse; other species not tested.

#### **Antibody description**

ORAI3 Rabbit Polyclonal antibody. Positive IHC detected in human endometrial cancer tissue. Positive WB detected in mouse heart tissue. Observed molecular weight by Western-blot: ~30 kDa

#### **Preparation**

This antibody was obtained by immunization of ORAI3 recombinant protein (Accession Number: NM\_152288). Purification method: Antigen affinity purified.

#### **Formulation**

PBS with 0.1% sodium azide and 50% glycerol pH 7.3.

#### **Storage**

Store at -20°C. DO NOT ALIQUOT

#### Clonality

Polyclonal

#### Ig Type

Rabbit IgG

#### Applications

ELISA, WB, IHC


#### **Dilutions**

Recommended Dilution:

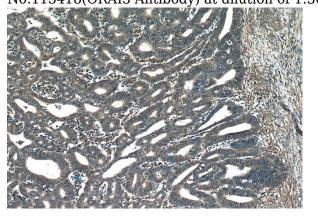
WB: 1:200-1:1000

IHC: 1:20-1:200

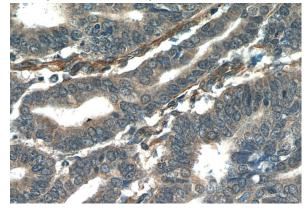
## **Validations**



mouse heart tissue were subjected to SDS PAGE followed by western blot with Catalog No:113418(ORAI3 Antibody) at dilution of 1:300



Immunohistochemistry of paraffin-embedded human endometrial cancer tissue slide using Catalog No:113418(ORAI3 Antibody) at dilution of 1:50 (under 10x lens)



# **ORAI3** antibody

Catalog Number: 113418



Immunohistochemistry of paraffin-embedded human endometrial cancer tissue slide using

Catalog No:113418(ORAI3 Antibody) at dilution of 1:50 (under 40x lens)