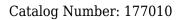
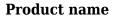
Pidilizumab reference antibody





Pidilizumab reference antibody

Specificity

Human PDCD1 / PD-1 / CD279

Antibody description

Anti-PDCD1 / PD-1 / CD279 Antibody (Pidilizumab)

Preparation

Recombinant expression and purified from CHO cells.

Formulation

0.1 M Pro-Ac, 20 mM Arg, pH 5.0

Storage

-80°C for 2 years under sterile conditions; -20°C for 1 year under sterile conditions; Avoid repeated freeze-thaw cycles.

Clonality

Monoclonal

Ig Type

IgG1

Applications

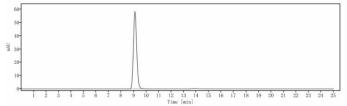
ELISA

Validations

kDa	NR	М	R
185	-	-	
115		iner.	
80		-	
65		w	
50		-	_
30			
25			-
15			
10			

SDS-PAGE

Anti-PDCD1 / PD-1 / CD279 Antibody (pidilizumab) on SDS-PAGE under reducing (R) condition. The purity of the protein is greater than 90%.



SEC-HPLC

The purity of Anti-PDCD1 / PD-1 / CD279 Antibody (pidilizumab) is more than 95%, determined by SEC-HPLC.



