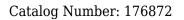
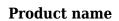
# **Inclacumab reference antibody**





Inclacumab reference antibody

# Specificity

Human P-Selectin / CD62p

# Antibody description

Anti-P-Selectin / CD62p Antibody (Inclacumab)

# Preparation

Recombinant expression and purified from CHO cells.

# Formulation

0.1 M Pro-Ac, 20 mM Arg, pH 5.0

#### Storage

-80°C for 2 years under sterile conditions; -20°C for 1 year under sterile conditions; Avoid repeated freeze-thaw cycles.

#### Clonality

Monoclonal

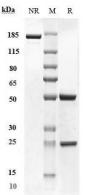
#### Ig Type

IgG4

# Applications

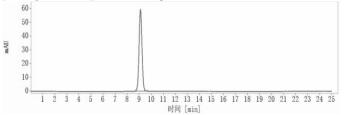
ELISA

#### Validations



#### SDS-PAGE

Anti-P-Selectin / CD62p Antibody (inclacumab) on SDS-PAGE under reducing (R) condition. The purity of the protein is greater than 95%.



#### SEC-HPLC

The purity of Anti-P-Selectin / CD62p Antibody (inclacumab) is 99.89%, determined by SEC-HPLC.

