Anti-PDK2 Mouse antibody

Product name

Anti-PDK2 Mouse antibody

Specificity

Human

Antibody description

PDK2 Mouse monoclonal antibody

Preparation

Antigen: Purified recombinant fragment of human PDK2 (AA: 178-404) expressed in E. Coli.

Formulation

Purified antibody in PBS with 0.05% sodium azide.

Storage

Store at 4°C short term. Store at -20°C long term. Avoid freeze / thaw cycle.

Clonality

Monoclonal

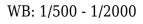
Ig Type

Mouse IgG2b

Applications

WB, FC

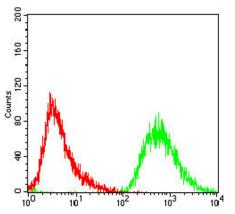
Dilutions



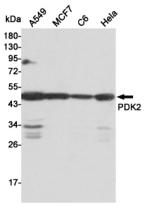
FC: 1/200 - 1/400

ELISA: 1/10000

Validations



Flow cytometric analysis of A431 cells using PDK2 mouse mAb (green) and negative control (red).



Western blot detection of PDK2 in A549,MCF7,C6 and Hela cell lysates using PDK2 mouse mAb (1:2000 diluted).Predicted band size:46KDa.Observed band size:46KDa.

