# **DEFB4A Polyclonal Antibody**

Catalog Number: 163190



#### **Product name**

DEFB4A Polyclonal Antibody

# **Specificity**

Human, Mouse, Rat

# **Antibody description**

Polyclonal antibody to DEFB4A

### **Preparation**

Antigen: Recombinant fusion protein containing a sequence corresponding to amino acids 1-64 of human DEFB4A (NP 004933.1).

#### **Formulation**

PBS with 0.02% sodium azide, 50% glycerol, pH7.3.

#### **Storage**

Store at -20°C. Avoid freeze / thaw cycles.

#### **Clonality**

Polyclonal

### Ig Type

Rabbit IgG

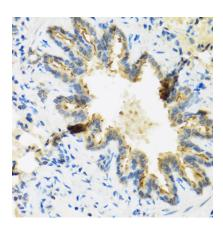
# **Applications**

WB, IHC, IF

#### **Dilutions**

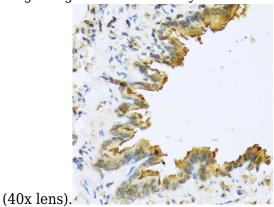
WB 1:500 - 1:2000 IHC 1:100 - 1:200 IF 1:50 - 1:200

#### **Validations**



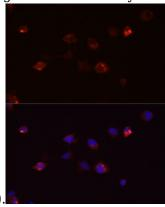
Immunohistochemistry - DEFB4A Polyclonal Antibody

Immunohistochemistry of paraffin-embedded rat lung using DEFB4A antibody at dilution of 1:100



Immunohistochemistry - DEFB4A Polyclonal Antibody

Immunohistochemistry of paraffin-embedded mouse lung using DEFB4A antibody at dilution of



1:100 (40x lens).

Immunofluorescence - DEFB4A Polyclonal Antibody

# **DEFB4A Polyclonal Antibody**

Catalog Number: 163190



Immunofluorescence analysis of A431 cells using

DEFB4A antibody at dilution of 1:100 (40x lens). Blue: DAPI for nuclear staining.