# **FGA Polyclonal Antibody**

Catalog Number: 162130



#### **Product name**

FGA Polyclonal Antibody

# **Specificity**

Human, Mouse, Rat

## **Antibody description**

Polyclonal antibody to FGA

# **Preparation**

Antigen: Recombinant fusion protein containing a sequence corresponding to amino acids 40-339 of human FGA (NP 068657.1).

#### **Formulation**

PBS with 0.02% sodium azide, 50% glycerol, pH7.3.

#### Storage

Store at -20°C. Avoid freeze / thaw cycles.

## **Clonality**

Polyclonal

# **Ig Type**

Rabbit IgG

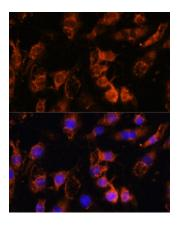
## **Applications**

IF

### **Dilutions**

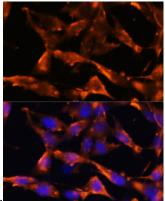
IF 1:50 - 1:200

#### **Validations**



Immunofluorescence - FGA Polyclonal Antibody

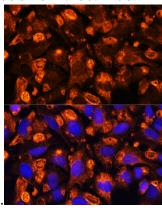
Immunofluorescence analysis of C6 cells using FGA antibody at dilution of 1:100. Blue: DAPI for



nuclear staining.

Immunofluorescence - FGA Polyclonal Antibody

Immunofluorescence analysis of NIH/3T3 cells using FGA antibody at dilution of 1:100. Blue:



DAPI for nuclear staining

Immunofluorescence - FGA Polyclonal Antibody

Immunofluorescence analysis of U-2 OS cells using FGA antibody at dilution of 1:100. Blue: DAPI for nuclear staining.