# **DEFB121 Polyclonal Antibody**

Catalog Number: 160945



#### **Product name**

DEFB121 Polyclonal Antibody

# **Specificity**

Human, Mouse, Rat

# **Antibody description**

Polyclonal antibody to DEFB121

# **Preparation**

Antigen: Recombinant fusion protein containing a sequence corresponding to amino acids 1-76 of human DEFB121 (NP\_001011878.1).

#### **Formulation**

PBS with 0.02% sodium azide, 50% glycerol, pH7.3.

#### Storage

Store at -20°C. Avoid freeze / thaw cycles.

#### **Clonality**

Polyclonal

#### Ig Type

Rabbit IgG

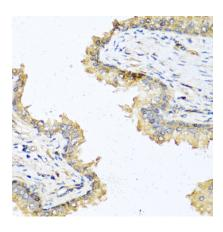
#### **Applications**

IHC, IF

#### **Dilutions**

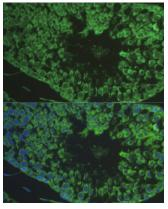
IHC 1:50 - 1:100 IF 1:50 - 1:100

#### **Validations**



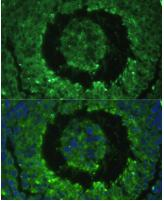
Immunohistochemistry - DEFB121 Polyclonal Antibody

Immunohistochemistry of paraffin-embedded human prostate using DEFB121 antibody at dilution of 1:100 (40x lens).



Immunofluorescence - DEFB121 Polyclonal Antibody

Immunofluorescence analysis of rat testis cells using DEFB121 antibody at dilution of 1:100. Blue: DAPI for nuclear staining.



Immunofluorescence - DEFB121 Polyclonal

# **DEFB121 Polyclonal Antibody**

Catalog Number: 160945



Antibody

Immunofluorescence analysis of mouse testis cells

using DEFB121 antibody at dilution of 1:100.

Blue: DAPI for nuclear staining.