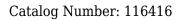
# **TRPT1** antibody





## Product name

TRPT1 antibody

## Specificity

Human, Mouse, Rat; other species not tested.

#### **Antibody description**

TRPT1 Rabbit Polyclonal antibody. Positive IHC detected in human liver cancer tissue.

## Preparation

This antibody was obtained by immunization of TRPT1 recombinant protein (Accession Number: XM\_047427681). Purification method: Antigen affinity purified.

## Formulation

PBS with 0.1% sodium azide and 50% glycerol pH 7.3.

#### Storage

Store at -20°C. DO NOT ALIQUOT

## Clonality

Polyclonal

#### Ig Type

Rabbit IgG

#### Applications

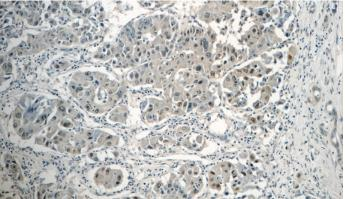
ELISA, IHC

## Dilutions

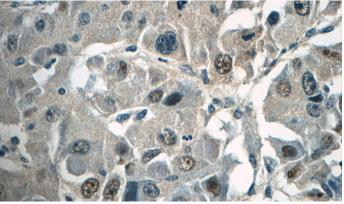
**Recommended Dilution:** 

IHC: 1:20-1:200

#### Validations



Immunohistochemistry of paraffin-embedded human liver cancer tissue slide using Catalog No:116416(TRPT1 Antibody) at dilution of 1:50 (under 10x lens)



Immunohistochemistry of paraffin-embedded human liver cancer tissue slide using Catalog No:116416(TRPT1 Antibody) at dilution of 1:50 (under 40x lens)