TRIM31 antibody

Catalog Number: 116310



Product name

TRIM31 antibody

Immunogen

Human TRIM31 Recombinant protein (His tag)

Specificity

Human; other species not tested.

Antibody description

TRIM31 Rabbit Polyclonal antibody. Positive IHC detected in human colon cancer tissue. Positive IP detected in COLO 320 cells. Positive WB detected in COLO 320 cells. Observed molecular weight by Western-blot: 48 kDa

Preparation

This antibody was obtained by immunization of TRIM31 recombinant protein (Accession Number: NM_007028). Purification method: Antigen affinity purified.

Formulation

PBS with 0.02% sodium azide and 50% glycerol pH 7.3.

Storage

Store at -20°C. DO NOT ALIQUOT

Clonality

Polyclonal

Ig Type

Rabbit IgG

Applications

ELISA, WB, IHC, IP

Dilutions


Recommended Dilution:

WB: 1:200-1:2000

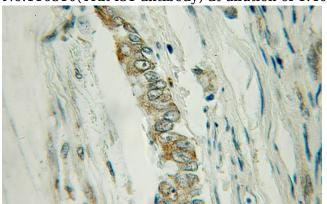
IP: 1:200-1:1000

IHC: 1:20-1:200

Validations



COLO 320 cells were subjected to SDS PAGE followed by western blot with Catalog No:116310(TRIM31 antibody) at dilution of 1:400

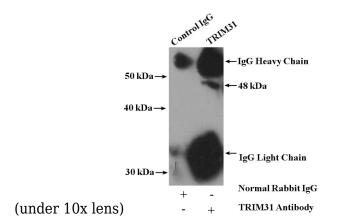


Immunohistochemical of paraffin-embedded human colon cancer using Catalog No:116310(TRIM31 antibody) at dilution of 1:50

TRIM31 antibody

Catalog Number: 116310





IP Result of anti-TRIM31 (IP:Catalog No:116310, 4ug; Detection:Catalog No:116310 1:400) with COLO 320 cells lysate 3200ug.