MMP20 antibody

Catalog Number: 112701



Product name

MMP20 antibody

Specificity

Human, Mouse, Rat; other species not tested.

Antibody description

MMP20 Rabbit Polyclonal antibody. Positive IF detected in HeLa cells. Positive IHC detected in human liver cancer tissue. Positive WB detected in mouse brain tissue, rat brain tissue. Observed molecular weight by Western-blot: 54 kDa

Preparation

This antibody was obtained by immunization of Peptide (Accession Number: NM_004771). Purification method: Antigen affinity purified.

Formulation

PBS with 0.02% sodium azide and 50% glycerol pH 7.3.

Storage

Store at -20°C. DO NOT ALIQUOT

Clonality

Polyclonal

Ig Type

Rabbit IgG

Applications

ELISA, WB, IHC, IF

Dilutions


Recommended Dilution:

WB: 1:500-1:5000

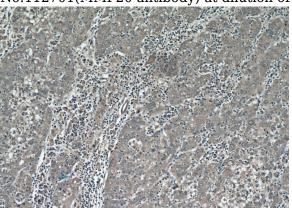
IHC: 1:20-1:200

IF: 1:10-1:100

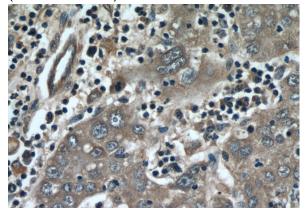
Validations



mouse brain tissue were subjected to SDS PAGE followed by western blot with Catalog No:112701(MMP20 antibody) at dilution of 1:1000



Immunohistochemical of paraffin-embedded human liver cancer using Catalog No:112701(MMP20 antibody) at dilution of 1:50 (under 10x lens)



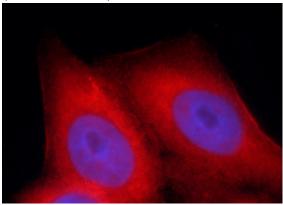
Immunohistochemical of paraffin-embedded human liver cancer using Catalog

MMP20 antibody

Catalog Number: 112701



No:112701(MMP20 antibody) at dilution of 1:50 (under 40x lens)



Immunofluorescent analysis of HeLa cells using Catalog No:112701(MMP20 Antibody) at dilution of 1:25 and Rhodamine-Goat anti-Rabbit IgG