## **GRB14** antibody

Catalog Number: 111199



Product name

**GRB14** antibody

**Specificity** 

Human, Mouse, Rat; other species not tested.

**Antibody description** 

GRB14 Rabbit Polyclonal antibody. Positive IHC detected in human ovary tumor tissue. Positive WB detected in DU 145 cells. Observed molecular weight by Western-blot: 61kd

Preparation

This antibody was obtained by immunization of GRB14 recombinant protein (Accession Number: NM\_004490). Purification method: Antigen affinity purified.

**Formulation** 

PBS with 0.02% sodium azide and 50% glycerol pH 7.3.

Storage

Store at -20°C. DO NOT ALIQUOT

**Clonality** 

Polyclonal

Ig Type

Rabbit IgG

**Applications** 

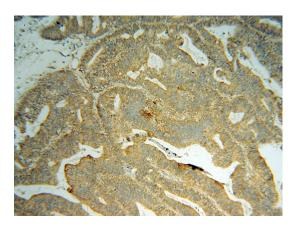
ELISA, IHC, WB

**Dilutions** 

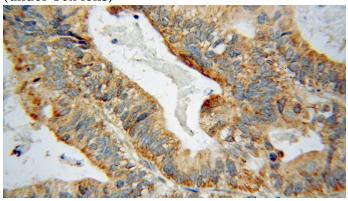
Recommended Dilution:

WB: 1:200-1:2000


IHC: 1:20-1:200 **Validations** 



Immunohistochemical of paraffin-embedded human ovary tumor using Catalog No:111199(GRB14 antibody) at dilution of 1:50 (under 10x lens)



Immunohistochemical of paraffin-embedded human ovary tumor using Catalog No:111199(GRB14 antibody) at dilution of 1:50



DU 145 cells were subjected to SDS PAGE followed by western blot with Catalog No:111199(GRB14 Antibody) at dilution of 1:600