FN3K antibody

Catalog Number: 110734



Product name

FN3K antibody

Specificity

Human, Mouse; other species not tested.

Antibody description

FN3K Rabbit Polyclonal antibody. Positive IP detected in HeLa cells. Positive WB detected in HeLa cells, human brain tissue, human heart tissue, human kidney tissue, mouse skeletal muscle tissue. Positive IF detected in HeLa cells. Observed molecular weight by Western-blot: 35 kDa

Preparation

This antibody was obtained by immunization of FN3K recombinant protein (Accession Number: NM_022158). Purification method: Antigen affinity purified.

Formulation

PBS with 0.02% sodium azide and 50% glycerol pH 7.3.

Storage

Store at -20°C. DO NOT ALIQUOT

Clonality

Polyclonal

Ig Type

Rabbit IgG

Applications

ELISA, WB, IP, IF

Dilutions


Recommended Dilution:

WB: 1:1000-1:10000


IP: 1:200-1:2000

IF: 1:50-1:500

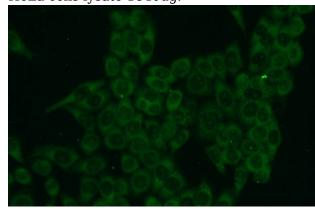
Validations



HeLa cells were subjected to SDS PAGE followed by western blot with Catalog No:110734(FN3K antibody) at dilution of 1:500



IP Result of anti-FN3K (IP:Catalog No:110734, 3ug; Detection:Catalog No:110734 1:500) with HeLa cells lysate 1840ug.



FN3K antibody

Catalog Number: 110734



Immunofluorescent analysis of HeLa cells using Catalog No:110734(FN3K Antibody) at dilution of

1:50 and Alexa Fluor 488-congugated AffiniPure Goat Anti-Rabbit IgG(H+L)