## C3orf21 antibody

Catalog Number: 108721



**Product name** 

C3orf21 antibody

**Specificity** 

Human, Mouse, Rat; other species not tested.

Antibody description

C3orf21 Rabbit Polyclonal antibody. Positive IHC detected in human prostate hyperplasia tissue. Positive IF detected in HeLa cells. Positive WB detected in HeLa cells. Observed molecular weight by Western-blot: 44kd

**Preparation** 

This antibody was obtained by immunization of C3orf21 recombinant protein (Accession Number: NM\_152531). Purification method: Antigen affinity purified.

**Formulation** 

PBS with 0.02% sodium azide and 50% glycerol pH 7.3.

**Storage** 

Store at -20°C. DO NOT ALIQUOT

**Clonality** 

Polyclonal

**Ig Type** 

Rabbit IgG

**Applications** 

ELISA, WB, IHC, IF

**Dilutions** 

Recommended Dilution:

WB: 1:200-1:2000

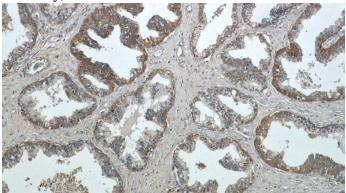
IHC: 1:20-1:200

IF: 1:20-1:200

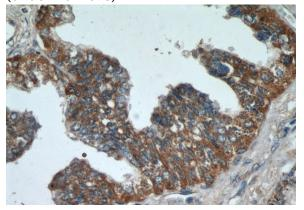
**Validations** 



HeLa cells were subjected to SDS PAGE followed by western blot with Catalog No:108721(C3orf21 antibody) at dilution of 1:800



Immunohistochemical of paraffin-embedded human prostate hyperplasia using Catalog No:108721(C3orf21 antibody) at dilution of 1:50 (under 10x lens)



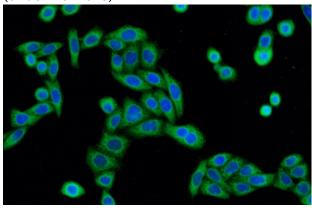
Immunohistochemical of paraffin-embedded

## C3orf21 antibody

Catalog Number: 108721



human prostate hyperplasia using Catalog No:108721(C3orf21 antibody) at dilution of 1:50 (under 40x lens)



Immunofluorescent analysis of HeLa cells using Catalog No:108721(C3orf21 Antibody) at dilution of 1:50 and Alexa Fluor 488-congugated AffiniPure Goat Anti-Rabbit IgG(H+L)