ALDH5A1 antibody

Catalog Number: 107972



Product name

ALDH5A1 antibody

Specificity

Human, Mouse, Rat; other species not tested.

Antibody description

ALDH5A1 Rabbit Polyclonal antibody. Positive IHC detected in human liver tissue. Positive WB detected in mouse pancreas tissue, human heart tissue, human skeletal muscle tissue, mouse brain tissue, mouse kidney tissue. Observed molecular weight by Western-blot: 51kd

Preparation

This antibody was obtained by immunization of ALDH5A1 recombinant protein (Accession Number: NM_001080). Purification method: Antigen affinity purified.

Formulation

PBS with 0.02% sodium azide and 50% glycerol pH 7.3.

Storage

Store at -20°C. DO NOT ALIQUOT

Clonality

Polyclonal

Ig Type

Rabbit IgG

Applications

ELISA, WB, IHC


Dilutions

Recommended Dilution:

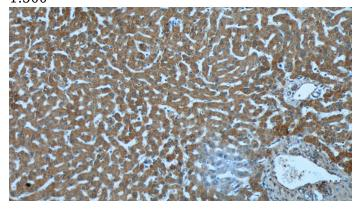
WB: 1:500-1:5000

IHC: 1:20-1:200

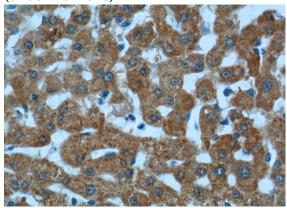
Validations



mouse pancreas tissue were subjected to SDS PAGE followed by western blot with Catalog No:107972(ALDH5A1 antibody) at dilution of 1:500



Immunohistochemistry of paraffin-embedded human liver tissue slide using Catalog No:107972(ALDH5A1 Antibody) at dilution of 1:50 (under 10x lens)



Immunohistochemistry of paraffin-embedded human liver tissue slide using Catalog

ALDH5A1 antibody

Catalog Number: 107972



No:107972(ALDH5A1 Antibody) at dilution of 1:50 (under 40x lens)