# **IL-4 antibody**



#### **Product name**

IL-4 antibody

### Specificity

Human; other species not tested.

#### Antibody description

IL-4 Mouse Monoclonal antibody. Positive IHC detected in human tonsillitis tissue. Positive WB detected in Jurkat cells, Transfected HEK-293 cells. Observed molecular weight by Western-blot: 18 kDa

#### Preparation

This antibody was obtained by immunization of IL-4 recombinant protein (Accession Number: NM\_000589). Purification method: Protein G purified.

#### Formulation

PBS with 0.02% sodium azide and 50% glycerol pH 7.3.

#### Storage

Store at -20°C. DO NOT ALIQUOT

#### Clonality

Monoclonal

#### Ig Type

Mouse IgG2a

#### Applications

ELISA, WB, IHC


#### Dilutions

Recommended Dilution:

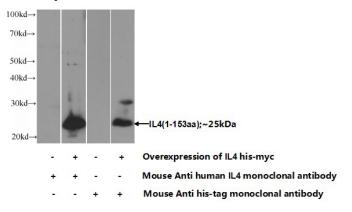
WB: 1:500-1:5000

### IHC: 1:20-1:200

## Validations



Jurkat cells were subjected to SDS PAGE followed by western blot with Catalog No:107401(IL4 antibody) at dilution of 1:1000



Transfected HEK-293 cells were subjected to SDS PAGE followed by western blot with Catalog No:107401(IL4 Antibody) at dilution of 1:1000



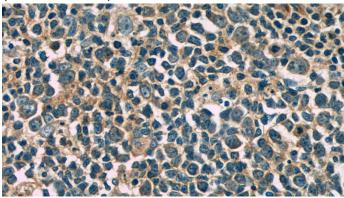
Immunohistochemistry of paraffin-embedded human tonsillitis tissue slide using Catalog No:107401(IL4 Antibody) at dilution of 1:50

# **IL-4 antibody**

Catalog Number: 107401



(under 10x lens)



Immunohistochemistry of paraffin-embedded human tonsillitis tissue slide using Catalog No:107401(IL4 Antibody) at dilution of 1:50 (under 40x lens)