# **AZGP1** antibody

Catalog Number: 107074



#### **Product name**

AZGP1 antibody

## **Specificity**

Human; other species not tested.

## **Antibody description**

AZGP1 Mouse Monoclonal antibody. Positive IHC detected in human breast cancer tissue, human prostate cancer tissue, human prostate hyperplasia tissue. Positive WB detected in human plasma tissue. Observed molecular weight by Western-blot: 41 kDa

#### **Preparation**

This antibody was obtained by immunization of AZGP1 recombinant protein (Accession Number: NM\_001185). Purification method: Protein G purified.

#### **Formulation**

PBS with 0.02% sodium azide and 50% glycerol pH 7.3.

#### **Storage**

Store at -20°C. DO NOT ALIQUOT

#### **Clonality**

Monoclonal

#### Ig Type

Mouse IgG1

#### **Applications**

ELISA, WB, IHC


#### **Dilutions**

Recommended Dilution:

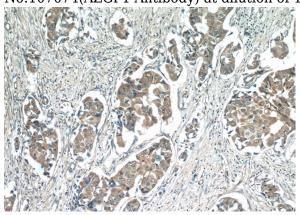
WB: 1:500-1:5000

IHC: 1:20-1:200

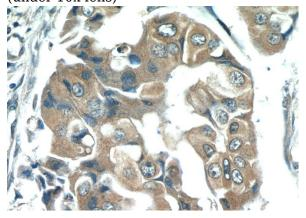
#### **Validations**



human plasma tissue were subjected to SDS PAGE followed by western blot with Catalog No:107074(AZGP1 Antibody) at dilution of 1:1000



Immunohistochemistry of paraffin-embedded human breast cancer tissue slide using Catalog No:107074(AZGP1 Antibody) at dilution of 1:50 (under 10x lens)



Immunohistochemistry of paraffin-embedded human breast cancer tissue slide using Catalog

# **AZGP1 antibody**

Catalog Number: 107074



No:107074(AZGP1 Antibody) at dilution of 1:50 (under 40x lens)